CFP Castlefield Sustainable Portfolio Income Fund

FACTSHEET - 30 SEPTEMBER 2022



INVESTMENT AIM:

To provide income, with a minimum income return of 3% per annum, and also to provide capital growth over a period in excess of five years through a portfolio where more than 50% of the Fund is invested in collective investment schemes with exposure to both UK and non-UK equities and fixed income securities using the B.E.S.T proprietary responsible investment approach. To embed proper consideration of environmental, social and governance (ESG) factors as part of the investment selection process, to ensure that each investment is sustainable.

For more information about the fund's detailed investment objective and policy, contained in the Key Investment Information Document, click <u>here</u>.

FUND INFORMATION

Fund Manager	Amelia Overd, Simon Holman
Investment Association Sector	Mixed Investment 20- 60% shares
Fund Size	£12.73m
Number of Holdings	30 - 50
Historic Yield ¹	3.3%
Investment Advisor	Castlefield Investment Partners LLP
Launch Date	6 th July 2020
Share Class	G Income
Ongoing Charge ²	1.47%
ISIN	GB00BM97MN27
SEDOL	BM97MN2
Valuation Point	12 noon (Daily)

RATINGS



WHY INVEST?

We offer values-based investing from the perspective of being a values based manager. This includes active engagement and stewardship of each investee company on performance and environmental, social and governance (ESG) considerations – aligned to our own values. That's why we're known as 'the thoughtful investor'.



Tool of diversification: 'One stop shop' with access to diversified portfolio of multiple asset classes.



Fundamental Research: Idenfication of best proponents of ESG Funds aligned with our values of investing.



Integrated Responsible Investment Process: Consideration of non-financial ESG factors alongside traditional financial analysis within the selection of suitable investments and other mutual funds.

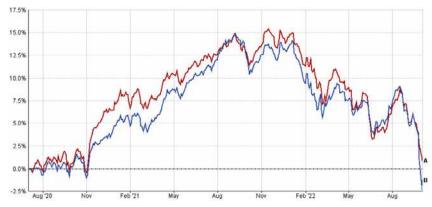


Focus on Sustainable Businesses: Predominantly investing within funds aligned with our values.

Find out more about:

- Castlefield's proprietary responsible investment process known as 'B.E.S.T'.
- Castlefield's Sustainable Fund Range Screening Policy.
- Castlefield's engagement and stewardship activities.

PERFORMANCE



- A IA Mixed Investment 20-60% Shares TR in GB [0.88%]3
- **B** CFP Castlefield Sustainable Portfolio Income G Income [-1.23%]

06/07/2020 - 30/09/2022. Data from FE fundinfo 2022

Cumulative Performance (%)

	1 Mth	3Mths	6 Mths	1 Yr	3 Yrs	Since Launch
Fund	-6.73	-5.47	-9.26	-12.02	-	-1.23
Sector	-4.91	-2.98	-9.09	-10.56	-	0.88

Discrete Performance (%)

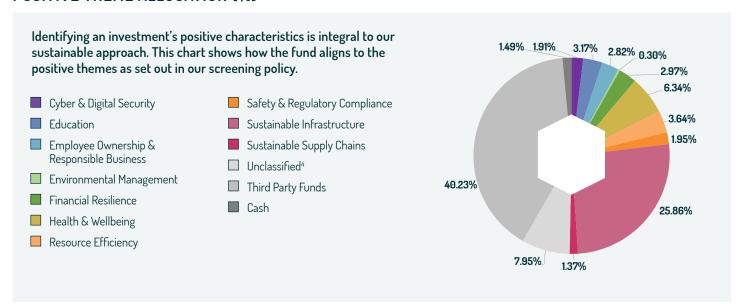
	2022 YTD	2021	2020	2019	2018	
Fund	-13.22	8.71	-	-	-	
Sector	-12.14	7.20	-	-	-	

Source: FE fundinfo.

Past performance should not be seen as an indication of future performance. The value of investments and the income from them may go down as well as up and you may not get back your original investment. Performance is net of fees and charges.

How We Evidence the Sustainability of This Fund

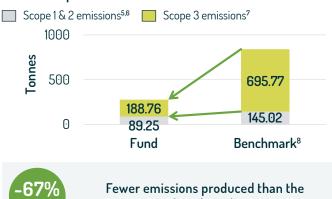
POSITIVE THEME ALLOCATION (%)



Source: Castlefield

BETTER CARBON EFFICIENCY

Emissions per \$1M revenue





LOWER EXECUTIVE PAY

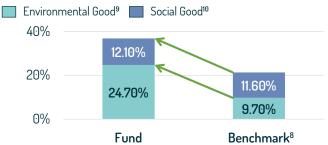
Comparing executive pay to employee pay





MORE SOCIAL & ENVIRONMENTAL GOOD

Percentage of funds allocated to environmental and social good





LESS SOCIAL & ENVIRONMENTAL DAMAGE

Percentage of funds that create environmental and social harm





FUND COMPOSITION

OPPORTUNITIES FUND RATHBONE ETHICAL BOND FUND INSTITUTIONAL INC ROYAL LONDON BOND FUNDS II ICVC ETHICAL BOND FUND EDENTREE RESPONSIBLE AND SUSTAINABLE STERLING BOND FUND FIRST SENTIER INVEST STEWART WORLDWIDE SUSTAINABILITY FD GRESHAM HOUSE ENERGY STORAGE FUND PLC JLEN ENVIRONMENTAL ASSETS GROUP LTD SICAV GBP GREENCOAT UK WIND PLC GREENCOAT RENEWABLES PLC GORE STREET ENERGY STORAGE FUND PLC Sector Allocation (%) Fixed Income UK Equity 21.53 Renewable Energy Global Equity Alternative 1.91 Real Estate Investment 1.91	Top Ten Holdings (%)	
INSTITUTIONAL INC ROYAL LONDON BOND FUNDS II ICVC ETHICAL BOND FUND EDENTREE RESPONSIBLE AND SUSTAINABLE STERLING BOND FUND FIRST SENTIER INVEST STEWART WORLDWIDE SUSTAINABILITY FD GRESHAM HOUSE ENERGY STORAGE FUND PLC JLEN ENVIRONMENTAL ASSETS GROUP LTD SICAV GBP GREENCOAT UK WIND PLC GREENCOAT RENEWABLES PLC GORE STREET ENERGY STORAGE FUND PLC Sector Allocation (%) Fixed Income UK Equity Renewable Energy Global Equity Alternative 3.39 Infrastructure 2.49 Real Estate Investment 1.91	5, 15 1 2 2 1 1 2 2 5 5 7 11 11 15 2 2 5 1 1	19.44
ETHICAL BOND FUND EDENTREE RESPONSIBLE AND SUSTAINABLE STERLING BOND FUND FIRST SENTIER INVEST STEWART WORLDWIDE SUSTAINABILITY FD GRESHAM HOUSE ENERGY STORAGE FUND PLC JLEN ENVIRONMENTAL ASSETS GROUP SICAV GBP GREENCOAT UK WIND PLC 3.11 GREENCOAT RENEWABLES PLC 3.08 GORE STREET ENERGY STORAGE FUND PLC Sector Allocation (%) Fixed Income 36.43 UK Equity 21.53 Renewable Energy 18.56 Global Equity 14.20 Alternative 3.39 Infrastructure 2.49 Real Estate Investment 1.91		11.54
SUSTAINABLE STERLING BOND FUND FIRST SENTIER INVEST STEWART WORLDWIDE SUSTAINABILITY FD GRESHAM HOUSE ENERGY STORAGE FUND PLC JLEN ENVIRONMENTAL ASSETS GROUP LTD SICAV GBP GREENCOAT UK WIND PLC GORE STREET ENERGY STORAGE FUND PLC Sector Allocation (%) Fixed Income UK Equity Renewable Energy Global Equity Alternative 1.91 Real Estate Investment 1.91		8.19
WORLDWIDE SUSTAINABILITY FD GRESHAM HOUSE ENERGY STORAGE FUND PLC JLEN ENVIRONMENTAL ASSETS GROUP LTD SICAV GBP GREENCOAT UK WIND PLC GREENCOAT RENEWABLES PLC GORE STREET ENERGY STORAGE FUND PLC Sector Allocation (%) Fixed Income UK Equity Renewable Energy Global Equity Alternative 1.91 Real Estate Investment 1.91	2522223.	8.13
FUND PLC JLEN ENVIRONMENTAL ASSETS GROUP LTD SICAV GBP GREENCOAT UK WIND PLC GREENCOAT RENEWABLES PLC GORE STREET ENERGY STORAGE FUND PLC Sector Allocation (%) Fixed Income UK Equity Renewable Energy Global Equity Alternative 1.393 Infrastructure 2.493 Real Estate Investment 1.91		4.10
LTD SICAV GBP GREENCOAT UK WIND PLC 3.11 GREENCOAT RENEWABLES PLC 3.08 GORE STREET ENERGY STORAGE FUND PLC Sector Allocation (%) Fixed Income 36.43 UK Equity 21.53 Renewable Energy 18.56 Global Equity 14.20 Alternative 3.39 Infrastructure 2.49 Real Estate Investment 1.91		3.35
GREENCOAT RENEWABLES PLC GORE STREET ENERGY STORAGE FUND PLC Sector Allocation (%) Fixed Income 36.43 UK Equity 21.53 Renewable Energy 18.56 Global Equity 14.20 Alternative 3.39 Infrastructure 2.49 Real Estate Investment 1.91		3.18
GORE STREET ENERGY STORAGE FUND PLC Sector Allocation (%) Fixed Income 36.43 UK Equity 21.53 Renewable Energy 18.56 Global Equity 14.20 Alternative 3.39 Infrastructure 2.49 Real Estate Investment 1.91	GREENCOAT UK WIND PLC	3.11
Fixed Income 36.43 UK Equity 21.53 Renewable Energy 18.56 Global Equity 14.20 Alternative 3.39 Infrastructure 2.49 Real Estate Investment 1.91	GREENCOAT RENEWABLES PLC	3.08
Fixed Income 36.43 UK Equity 21.53 Renewable Energy 18.56 Global Equity 14.20 Alternative 3.39 Infrastructure 2.49 Real Estate Investment 1.91		2.93
Renewable Energy 18.56 Global Equity 14.20 Alternative 3.39 Infrastructure 2.49 Real Estate Investment 1.91	Sector Allocation (%) Fixed Income	36.43
Global Equity 14.20 Alternative 3.39 Infrastructure 2.49 Real Estate Investment 1.91	UK Equity	21.53
Alternative 3.39 Infrastructure 2.49 Real Estate Investment 1.91	Renewable Energy	18.56
Infrastructure 2.49 Real Estate Investment 1.91	Global Equity	14.20
Real Estate Investment 1.91	Alternative	3.39
	Infrastructure	2.49
Cash 1.49	Real Estate Investment	1.91
	Cash	1.49

GENERAL INFORMATION

NatWest Trustee & Depositary Services
The Northern Trust Company
SS&C Financial Services Europe
R5AJ
Yes
£500.00
£0.00

INVESTMENT TEAM

Co-managers



Amelia Overd Co-manager Associate, Investment Management

MA (Hons), IMC. ACSI

I'm Amelia Overd and have been a member of the Investment Management Team at Castlefield since 2017 after graduating from the University of Edinburgh. I became a co-manager of the Castlefield Sustainable Portfolio Growth Fund and Castlefield Sustainable Portfolio Income Fund in 2022, having led our fund research work for several years.

MCSI, CFA



Simon Holman Co-manager Partner, Investment Management

MA (Hons), MSc, CFA, MCSI, ASIP

I'm Simon Holman, a partner at Castlefield and a member of our investment management team. I spent several years as an equity analyst and fund manager at Aegon asset management before joining Castlefield where I'm a co-manager of the Castlefield Sustainable Portfolio Funds. I'm a charter holder (Chartered Financial Analyst) of the CFA Institute.

MCSI, CFA

Investment Managers



David Elton Partner, Investment Management BSc (Hons), IMC, Chartered



Rory Hammerson Partner, Investment Management MA (Hons), CEFA



Mark Elliott Partner, Head of Investment Management MChem (Hons), Chartered

CONTACT INFORMATION

Individual Investors

Client Services & Dealing:

(UK) 0330 123 3716

(Overseas) +44 203 975 1021

Professional Investors Castlefield Investment Partners LLP:





enquiries@castlefield.com

Authorised Corporate Director

ConBrio Fund Partners Limited:

111 Piccadilly, Manchester M1 2HY

0161 233 4555

funds@conbriofunds.com



HOW TO INVEST

Details of how to invest, application forms and other supporting documents are available from our website here.

Platform Availability

The Aegon Platform, AJ Bell, Aviva Wrap, James Hay, M&G Wealth, Novia, Pershing, Transact

ENDNOTES

- 1. Historic Yield reflects the historic dividend income paid from the fund in the preceding 12 months as at 30/09/2022. The yield is not guaranteed or representative of future yields.
- 2. The Ongoing Charge Figure ('OCF') has been calculated as of 31/12/2021.
- 3. IA Sector.
- 'Unclassified' holdings satisfy our negative screening but the percentage of assets managed in ESG or sustainability strategies is relatively low i.e. hotels, professional services consultancies.
- Scope 1 emissions: Emissions generated directly by the company, e.g. emissions from boilers or vehicle fleet.
- 6. Scope 2 emissions: Indirect emissions, eg. from purchased electricity that the company uses.
- 7. Scope 3 emissions: All other emissions in a company's value chain.
- 8. Benchmark used by Impact Cubed for the impact analysis:
 Benchmark comprising 50% UK main market and 50% global stocks (excluding UK).

More information on the benchmarks used is available on request.

- 9. Examples of environmental good: renewable energy, waste and environmental management, public transportation services.
- 10. Examples of social good: telecoms, educational services, healthcare.
- 11. Examples of environmental harm: oil and gas exploration, plastic production, coal mining.
- 12. Examples of social harm: tobacco, gambling and casino.
- 13. Impact Cubed: The information in this document relating to the sustainability of portfolios or securities which is the property of Impact Cubed IC (the "Information",



"Impact Cubed") has been obtained from, or is based on, sources believed by Impact Cubed to be reliable, but is not guaranteed as to its accuracy or completeness. No representation, warranty, or undertaking, express or limited, is given as to the accuracy or completeness of the information or opinions contained in this document by Impact Cubed, any of its partners or employees, or any third party involved in the making or compiling of the Information, and no liability is accepted by such persons for the accuracy or completeness of any information or opinions.

None of the Information is intended to constitute investment advice or a recommendation to make (or refrain from making) any kind of investment decision and may not be relied on as such.

The Information is strictly confidential and is the property of Impact Cubed. Any use of the Information requires a license from Impact Cubed. The Information may not be reproduced, further distributed or published in whole or in part by any recipient without prior written permission from Impact Cubed. The Information may not be used to create derivative works or to verify or correct other information.

IMPORTANT INFORMATION

This document provides information about the CFP Castlefield Sustainable Portfolio Income Fund. ConBrio Fund Partners Limited (CFP) is the Authorised Corporate Director (ACD) of the Fund and Castlefield Investment Partners LLP (CIP) is the appointed Investment Adviser. Both CFP and CIP are authorised and regulated by the Financial Conduct Authority.

This document is intended for use by Shareholders of the Fund or UK authorised persons or those who are permitted to receive such information. It is intended for information purposes only and does not constitute or form part of any offer or invitation to buy or sell any security including any shares in the Fund. Any decision to subscribe should be based on the Fund's current Prospectus and Key Investor Information Documents (KIIDs) and appropriate professional advice. This Factsheet does not constitute advice of any kind, investment research or a research recommendation, is in summary form and is subject to change without notice. Opinion expressed whether specifically, or in general, or both on the performance of individual securities and in a wider economic context represents the view of Castlefield Investment Partners LLP (CIP) at the time of preparation. They are subject to change and should not be interpreted as investment advice. CIP has exercised reasonable care in preparing this Factsheet including using reliable sources, however, makes no representation or warranty relating to its accuracy, reliability or completeness or whether any future event may or may not occur.

This document does not constitute or form part of, and should not be construed as, an initiation to buy or sell units and neither this document nor anything contained or referred to in it shall form the basis of, or be relied on in connection with, any offer or commitment whatsoever.

Past performance should not be seen as an indication of future performance. Investment in the fund carries the risk of potential loss of capital. The value of investments and the income from them may go down as well as up and you may not get back your original investment. Equity investments should always be considered as long term.

Investors should not purchase the Fund referred to in this document except on the basis of information contained in the Fund's prospectus. We recommend that investors who are not professional investors should contact their professional adviser. The Funds Prospectus and Key Investor Information Document (KIID) are available from www.conbriofunds.com or direct from ConBrio Fund Partners. For further information about the Fund, please visit www.conbriofunds.com, call 0330 123 3716, or email ConBrioEnquiries@uk.dstsystems.com.

All data as at 30/09/2022 unless otherwise stated.

With effect from 1 July 2022, the name of the Fund and share class was changed from CFP Castlefield B.E.S.T Sustainable Portfolio Income - General Income Shares to CFP Castlefield Sustainable Portfolio Income - G Income Shares.

RISK WARNINGS

The CFP Castlefield Sustainable Portfolio Income Fund invests in different asset classes in seeking to achieve its objective, this exposes investors to the below risks:

Credit risk: A decline in the financial health of an issuer could cause the value of its bonds to fall or become worthless.

Interest rate risk: A rise in interest rates generally causes bond prices to fall.

Liquidity risk: during difficult market conditions some securities, such as structured investments, corporate bonds and positions in emerging markets, may become more difficult to sell at a desired price.

Shares in all Funds should generally be regarded as long term investments. For more information regarding the risks associated with investing in a fund please see the Prospectus.