CFP Castlefield B.E.S.T Sustainable Portfolio Growth Fund

FACTSHEET - 31 MAY 2022



INVESTMENT AIM:

To provide capital growth over a period in excess of five years through a portfolio where more than 50% of the Fund is invested in collective investment schemes with exposure to both UK and non-UK equities and fixed income securities using the B.E.S.T proprietary responsible investment approach. To embed proper consideration of environmental, social and governance (ESG) factors as part of the investment selection process, to ensure that each investment is sustainable.

For more information about the fund's detailed investment objective and policy, contained in the Key Investment Information Documents here:

Founder Share Class

General Income Share Class

FUND INFORMATION

Fund Manager	Simon Holman
Investment	Mixed Investment 40-
Association Sector	85% shares
Fund Size	£60.45m
Number of Holdings	30 - 50
Investment Advisor	Castlefield Investment
	Partners LLP
Launch Date	1st February 2018
Share Class	General Income
Ongoing Charge ¹	1.24%
ISIN	GB00BYXG3H04
SEDOL	BYXG3H0
Valuation Point	12 noon (Daily)

RATINGS

MSCI ratings²





WHY INVEST?

We offer values-based investing from the perspective of being a values based manager. This includes active engagement and stewardship of each investee company on performance and environmental, social and governance (ESG) considerations – aligned to our own values. That's why we're known as 'the thoughtful investor'.



Tool of diversification: 'One stop shop' with access to diversified portfolio of multiple asset classes.



Fundamental Research: Idenfication of best proponents of ESG Funds aligned with our values of investing.



Integrated Responsible Investment Process: Consideration of non-financial ESG factors alongside traditional financial analysis within the selection of suitable investments and other mutual funds.



Focus on Sustainable Businesses: Predominantly investing within funds aligned with our values.

Find out more about:

- Castlefield's proprietary responsible investment process known as 'B.E.S.T'.
- Castlefield's B.E.S.T Sustainable Fund Range Screening Policy.
- Castlefield's engagement and stewardship activities.

PERFORMANCE



- A CFP Castlefield B.E.S.T Sustainable Portfolio Growth Gen. [21.07%]
- **B** IA Mixed Investment 40-85% Shares [19.01%]

01/02/2018 - 31/05/2022. Data from FE fundinfo 2022

Cumulative Performance (%)

	1 Mth	3 Mths	6 Mths	1 Yr	3 Yrs	Since Launch
Fund	-1.10	-0.51	-6.96	-3.54	17.09	21.07
Sector	-0.90	-0.32	-5.15	-0.86	17.25	19.01

Discrete Performance (%)

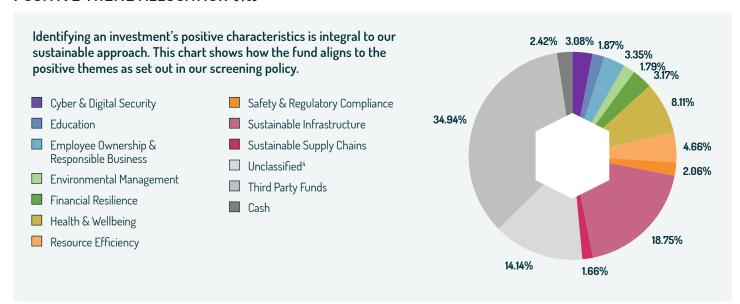
	2022 YTD	2021	2020	2019	2018	2017
Fund	-8.92	13.63	3.91	17.86	-	-
Sector	-6.57	10.94	5.32	15.78	-	-

Source: FE fundinfo.

Past performance should not be seen as an indication of future performance. The value of investments and the income from them may go down as well as up and you may not get back your original investment.

How We Evidence the Sustainability of This Fund

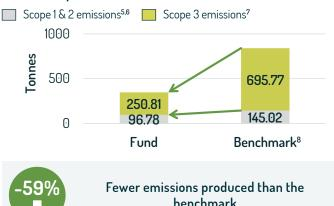
POSITIVE THEME ALLOCATION (%)



Source: Castlefield

BETTER CARBON EFFICIENCY

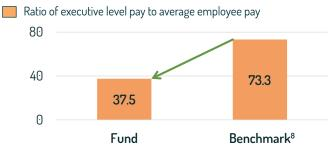
Emissions per \$1M revenue





LOWER EXECUTIVE PAY

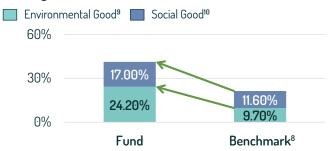
Comparing executive pay to employee pay





MORE SOCIAL & ENVIRONMENTAL GOOD

Percentage of funds allocated to environmental and social good





LESS SOCIAL & ENVIRONMENTAL DAMAGE

Percentage of funds that create environmental and social harm





FUND COMPOSITION

Top Ten Holdings (%)	40.00
CASTLEFIELD B.E.S.T SUSTAINABLE UK OPPORTUNITIES FUND	10.29
CASTLEFIELD B.E.S.T SUSTAINABLE UK SMALLER COM FUND	9.6
CASTLEFIELD B.E.S.T SUSTAINABLE INCOME FUND	8.59
FIRST SENTIER INVEST STEWART WORLDWIDE SUSTAINABILITY FD	8.31
CASTLEFIELD B.E.S.T SUSTAINABLE EUROPEAN FUND	6.93
FP WHEB ASSET MANAGEMENT SUSTAINABILITY FUNDS SICAV	5.99
CASTLEFIELD REAL RETURN FUND	5.27
RATHBONE ETHICAL BOND FUND	3.87
ROYAL LONDON BOND FUNDS II ICVC ETHICAL BOND FUND	3.51
FIRST SENTIER RESPONSIBLE LISTED INFRASTRUCTURE FUNDS	3.48
Sector Allocation (%)	 28.84
Global Equity	28.49
UK Equity Fixed Income	28.49 14.40
Renewable Energy	10.96
Alternative	6.44
Infrastructure	4.54
	3.91
Real Estate Investment Cash	2.42

GENERAL INFORMATION

ConBrio Fund Partners Limited		
NatWest Trustee & Depositary Services		
The Northern Trust Company		
SS&C Financial Services Europe		
ONCD		
Yes		
£500.00		
£0.00		

INVESTMENT TEAM

Lead Manager



Simon Holman **Fund Manager** Partner, Investment Management MA (Hons), MSc, CFA, MCSI, ASIP

I'm Simon Holman, a partner at Castlefield and a member of our investment management team. I spent several years as an equity analyst and fund manager at Aegon asset management before joining Castlefield where I'm lead manager of the Castlefield B.E.S.T Sustainable Portfolió Funds. I'm a charter holder (Chartered Financial Analyst) of the CFA Institute.

Investment Managers



David Elton Partner, Investment Management BSc (Hons), IMC, Chartered MCSI, CFA



Mark Elliott Partner, Head of Investment Management MChem (Hons), Chartered MCSI, CFA



Rory Hammerson Partner, Investment Management MA (Hons), CEFA

CONTACT INFORMATION

Individual Investors Client Services & Dealing: (UK) 0330 123 3716 (Overseas) +44 203 975 1021

Castlefield Investment Partners LLP: 0161 974 0407



enquiries@castlefield.com

Professional Investors

Authorised Corporate Director

ConBrio Fund Partners Limited:

111 Piccadilly, Manchester M1 2HY



0161 233 4555



funds@conbriofunds.com



HOW TO INVEST

Details of how to invest, application forms and other supporting documents are available from our website here.

Platform Availability

The Aegon Platform, Aberdeen - Elevate, AJ Bell, Aviva Wrap, James Hay, M&G Wealth, Novia, Pershing, Transact

ENDNOTES

- 1. The Ongoing Charge Figure ('OCF') has been calculated as of 31/12/2021.
- 2. MCSI Ratings: MSCI ESG Research LLC's (""MSCI ESG"") Fund metrics products (the ""Information"") provide environmental, social and governance data with respect to underlying securities within more than 23,000 multi-asset class Mutual Funds and ETFs globally. MSCI ESG is a Registered Investment Adviser under the Investment Advisers Act of 1940. MSCI ESG materials have not been submitted to, nor received approval from, the US SEC or any other regulatory body. None of the Information constitutes an offer to buy or sell, or a promotion or recommendation of, any security, financial instrument or product or trading strategy, nor should it be taken as an indication or guarantee of any future performance, analysis, forecast or prediction. None of the Information can be used to determine which securities to buy or sell or when to buy or sell them. The Information is provided ""as is" and the user of the Information assumes the entire risk of any use it may make or permit to be made of the Information.
- 3. IA Sector.
- 'Unclassified' holdings satisfy our negative screening but the percentage
 of assets managed in ESG or sustainability strategies is relatively low i.e.
 hotels, professional services consultancies.
- Scope 1 emissions: Emissions generated directly by the company, e.g. emissions from boilers or vehicle fleet.
- **6. Scope 2 emissions:** Indirect emissions, eg. from purchased electricity that the company uses.
- 7. Scope 3 emissions: All other emissions in a company's value chain.
- 8. Benchmark used by Impact Cubed for the impact analysis:
 Benchmark comprising 50% UK main market and 50% global stocks (excluding UK).

More information on the benchmarks used is available on request.

- 9. Examples of environmental good: renewable energy, waste and environmental management, public transportation services.
- 10. Examples of social good: telecoms, educational services, healthcare.
- 11. Examples of environmental harm: oil and gas exploration, plastic production, coal mining.
- 12. Examples of social harm: tobacco, gambling and casino.
- Impact Cubed: The information in this document relating to the sustainability of portfolios or securities which is the property of Impact Cubed IC (the "Information",



"Impact Cubed") has been obtained from, or is based on, sources believed by Impact Cubed to be reliable, but is not guaranteed as to its accuracy or completeness. No representation, warranty, or undertaking, express or limited, is given as to the accuracy or completeness of the information or opinions contained in this document by Impact Cubed, any of its partners or employees, or any third party involved in the making or compiling of the Information, and no liability is accepted by such persons for the accuracy or completeness of any information or opinions.

None of the Information is intended to constitute investment advice or a recommendation to make (or refrain from making) any kind of investment decision and may not be relied on as such.

The Information is strictly confidential and is the property of Impact Cubed. Any use of the Information requires a license from Impact Cubed. The Information may not be reproduced, further distributed or published in whole or in part by any recipient without prior written permission from Impact Cubed. The Information may not be used to create derivative works or to verify or correct other information.

IMPORTANT INFORMATION

This document provides information about the CFP Castlefield B.E.S.T Sustainable Portfolio Growth Fund. ConBrio Fund Partners Limited (CFP) is the Authorised Corporate Director (ACD) of the Fund and Castlefield Investment Partners LLP (CIP) is the appointed Investment Adviser. Both CFP and CIP are authorised and regulated by the Financial Conduct Authority.

This document is intended for use by Shareholders of the Fund or UK authorised persons or those who are permitted to receive such information. It is intended for information purposes only and does not constitute or form part of any offer or invitation to buy or sell any security including any shares in the Fund. Any decision to subscribe should be based on the Fund's current Prospectus and Key Investor Information Documents (KIIDs) and appropriate professional advice. This Factsheet does not constitute advice of any kind, investment research or a research recommendation, is in summary form and is subject to change without notice. Opinion expressed whether specifically, or in general, or both on the performance of individual securities and in a wider economic context represents the view of Castlefield Investment Partners LLP (CIP) at the time of preparation. They are subject to change and should not be interpreted as investment advice. CIP has exercised reasonable care in preparing this Factsheet including using reliable sources, however, makes no representation or warranty relating to its accuracy, reliability or completeness or whether any future event may or may not occur.

This document does not constitute or form part of, and should not be construed as, an initiation to buy or sell units and neither this document nor anything contained or referred to in it shall form the basis of, or be relied on in connection with, any offer or commitment whatsoever.

Past performance should not be seen as an indication of future performance. Investment in the fund carries the risk of potential loss of capital. The value of investments and the income from them may go down as well as up and you may not get back your original investment. Equity investments should always be considered as long term.

Investors should not purchase the Fund referred to in this document except on the basis of information contained in the Fund's prospectus. We recommend that investors who are not professional investors should contact their professional adviser. The Funds Prospectus and Key Investor Information Document (KIID) are available from www.conbriofunds.com or direct from ConBrio Fund Partners. For further information about the Fund, please visit www.conbriofunds.com, call 0330 123 3716, or email ConBrioEnquiries@uk.dstsystems.com.

All data as at 31/05/2022 unless otherwise stated.

RISK WARNINGS

The CFP Castlefield B.E.S.T Sustainable Portfolio Growth Fund invests in different asset classes in seeking to achieve its objective, this exposes investors to the below risks;

Credit risk: A decline in the financial health of an issuer could cause the value of its bonds to fall or become worthless.

Interest rate risk: A rise in interest rates generally causes bond prices to fall.

Liquidity risk: during difficult market conditions some securities, such as structured investments, corporate bonds and positions in emerging markets, may become more difficult to sell at a desired price.

Shares in all Funds should generally be regarded as long term investments. For more information regarding the risks associated with investing in a fund please see the Prospectus.